

#### Exploring how the geometry of the representation space influences curiosity-based exploration

Nils Ruet, Tonglin Yan, Dimitri Ognibene, Kenneth Williford, David Rudrauf, Sergeant-Perthuis Grégoire

#### ▶ To cite this version:

Nils Ruet, Tonglin Yan, Dimitri Ognibene, Kenneth Williford, David Rudrauf, et al.. Exploring how the geometry of the representation space influences curiosity-based exploration. the 27th annuel meeting of the Association of Scientific Studies of Consciousness (ASSC27), Jul 2024, Tokyo, Japan. hal-04637645

#### HAL Id: hal-04637645 https://universite-paris-saclay.hal.science/hal-04637645v1

Submitted on 7 Jul2024

**HAL** is a multi-disciplinary open access archive for the deposit and dissemination of scientific research documents, whether they are published or not. The documents may come from teaching and research institutions in France or abroad, or from public or private research centers. L'archive ouverte pluridisciplinaire **HAL**, est destinée au dépôt et à la diffusion de documents scientifiques de niveau recherche, publiés ou non, émanant des établissements d'enseignement et de recherche français ou étrangers, des laboratoires publics ou privés.

# Exploring how the geometry of the representation space Universite influences curiosity-based exploration

Nils Ruet, Tonglin Yan, Dimitri Ognibene, Kenneth Williford, David Rudrauf, Grégoire Sergeant-Perthuis

How does geometry influence exploration behaviors?

### In human spatial awareness...

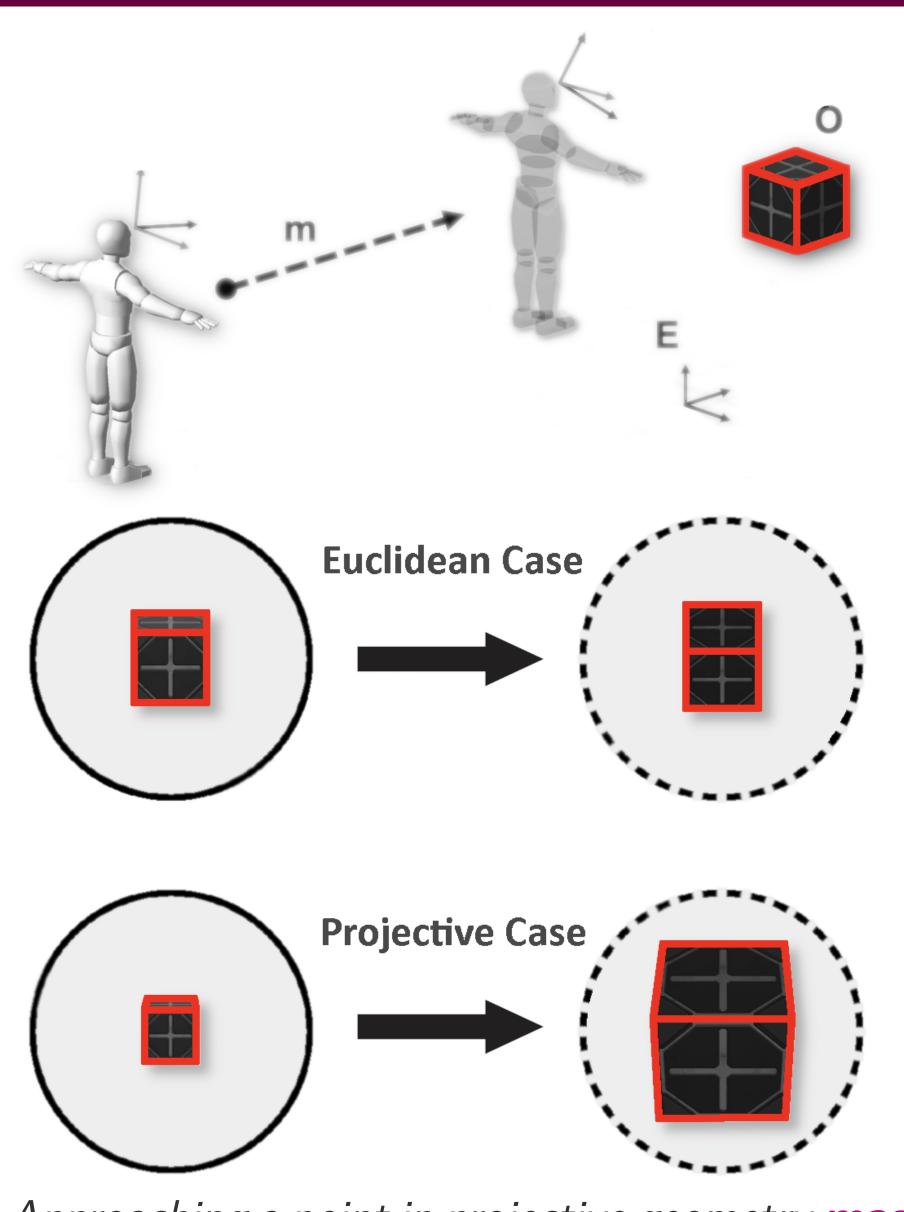
- 3D Projective geometry structures information integration and planning
- **Subjective perspectives** can be taken on this internal representation space

# Methodology

- Agent a looks for an object O using observations  $y_o \in Y$ .
- Agent's **"internal world model" space** X is a group structured space, where a group acts on
  - it. We compare spaces structured by Euclidean Geometry vs Projective Geometry.
- The agent plans its actions m by taking perspectives on its **internal G-space** X, corresponding



### Setup of toy model



to the choice of a group action.

- Beliefs  $P_X$  about the position of object O =probability measure on the internal space.
- Uncertainty of observations = Markov Kernel  $P_{Y|X}$ . Updated beliefs  $P_{X|y_o}$  are computed using Bayes' rule.

## **Epistemic value and exploration algorithm**

• Epistemic value/curiosity C = divergence H between prior and posterior beliefs (from Active Inference) (1)

 $C(P_X) := \mathbb{E}_{P_Y} \left[ H(P_X|_Y | P_X) \right]$ 

- A broader belief distribution yields a greater epistemic value
- The agent maximizes at each step the epistemic value of the posterior beliefs.

Approaching a point in projective geometry **magnifies** the surrounding space.

## **Results & discussion**

## I. Geometry can induce a drive to approach the object

**Euclidean case** : the agent stays still

Viewpoint doesn't affect the **broadness of beliefs**: epistemic value is **constant** w.r.t. movement

#### agent

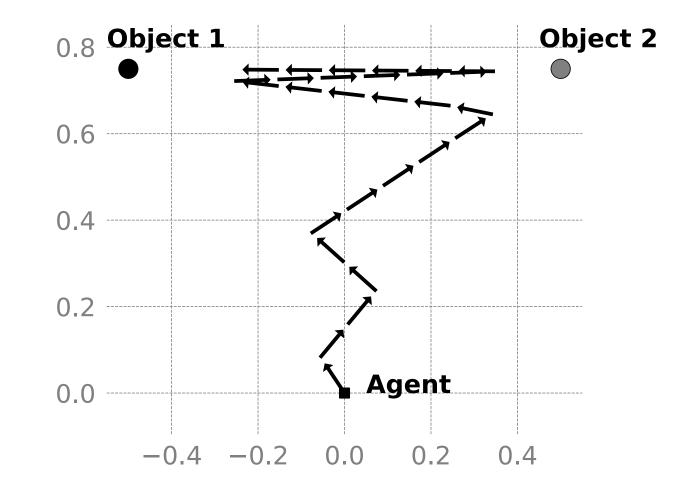
#### object

**Projective case** : the agent **approaches** the object Getting closer magnifies the belief distribution = broader beliefs = epistemic value increases as evidence becomes more valuable


#### object agent . . . . . . . . . . . . . . . . .


#### **II.** Exploration behaviors in multi-object projective settings

- Observing an object weakens the drive to approach it as the epistemic value decreases (the belief distribution narrows with evidence)
- Projective geometry : approaching the object increases the epistemic value (surrounding) space is magnified = broader beliefs)
- Strong projective deformation = amplified magnifying = higher drive to approach. This drive may compensate the decrease in epistemic value from the observations.
- Altering the magnitude of the projective effect results in different exploration behaviors









Weak vs strong projective deformation of the euclidean grid. The magnifying effect on approach is amplified with greater deformations.



Weak projective deformation = lower drive *Moderate projective deformation* = low-**Strong projective deformation** = the **drive to** to approach = quick oscillation between obfrequency oscillation approach prevails over the decrease in epis*temic value (very low-frequency)* jects

#### Conclusion

- Projective geometry generates an epistemic drive to approach an object
- The magnitude of projective deformations can be interpreted as modulating the agent's focus on a target.

1. Rudrauf et al., The Projective Consciousness Model: Projective Geometry at the Core of Consciousness and the Integration of Perception, Imagination, Motivation, Emotion, Social Cognition and Action, 2023 2. Rudrauf et al., "Modeling the Subjective Perspective of Consciousness and Its Role in the Control of Behaviours", 2022 3. Williford, Bennequin, and Rudrauf, "Pre-Reflective Self-Consciousness & Projective Geometry", 2022 4. Rudrauf, Bennequin, and Williford, "The Moon Illusion Explained by the Projective Consciousness Model", 2020

